Sheep and Beef data

Project Team

Femi Olubode (WRC)
Blair Keenan (WRC)
Jon Palmer (WRC)
Rex Webby (Rural Consultant)
lan Jamieson (Independent Consultant)

DM# 3428452



Outline

The research process
Illustrative results
Some policy implications
Concluding remarks



Strong economy



Data collection

Case studies

❖ 450 Farms – surveyed to study pugging/flooding mgt

■170 Farms – allowed follow up questions

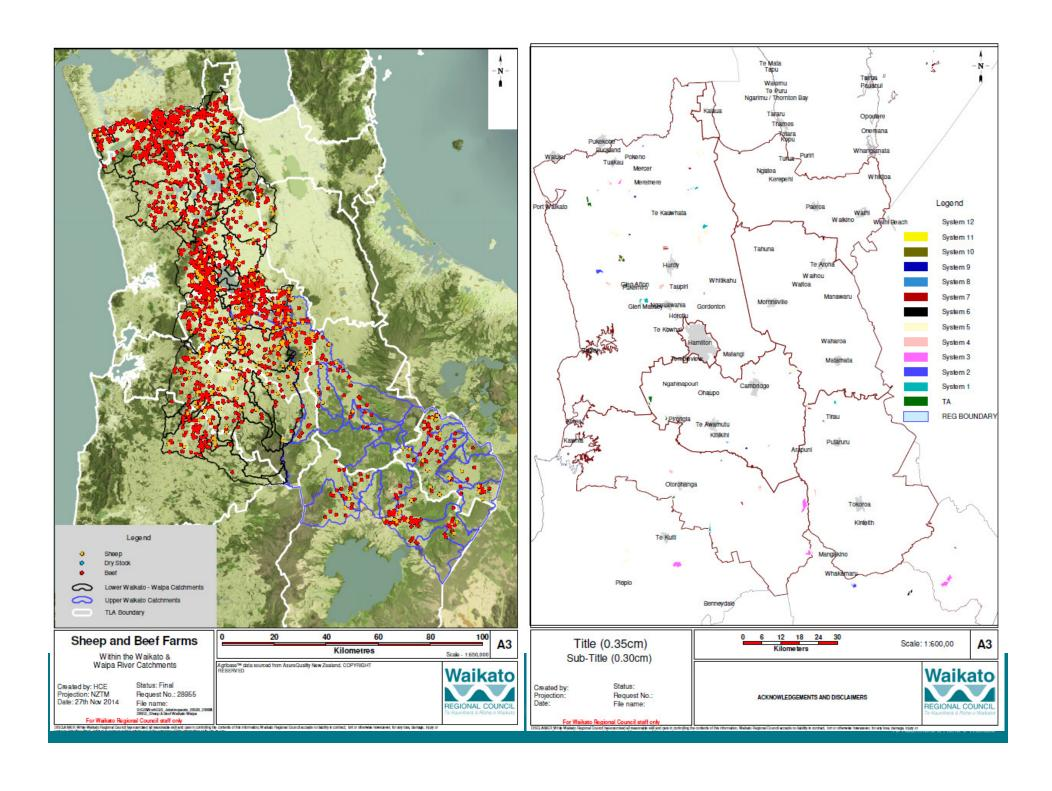
≥20 farms – spatially selected

•13 farms – interviewed

√12 farms – full data

√ Focus Group discuss/Workshop





5 farm types/systems...

- 1. Small lamb finishing farm
- 2. Traditional Hill country farm
- 3. Hill country/dairy support (maize silage cropping)
- 4. Hill country/dairy support (pasture silage)
- 5. Bull & prime beef finishing farm



Choice of mitigation options





.

Strong economy



Scenario analysis...

FARMAX modelling Biological feasibility

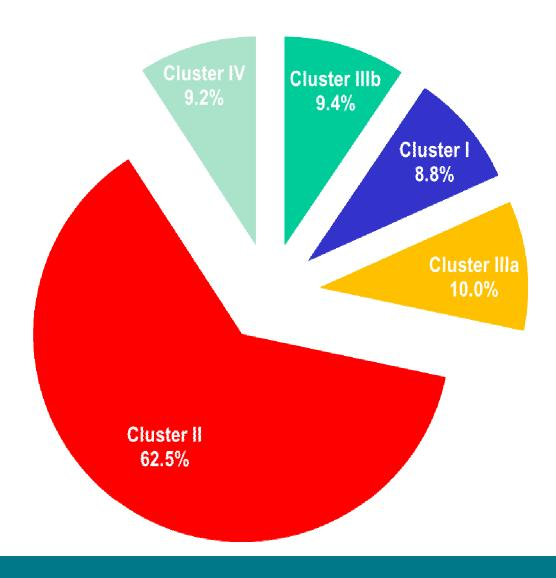
OVERSER modelling Nutrient budgets



Illustrative case study farms



Effective area proportion by cluster







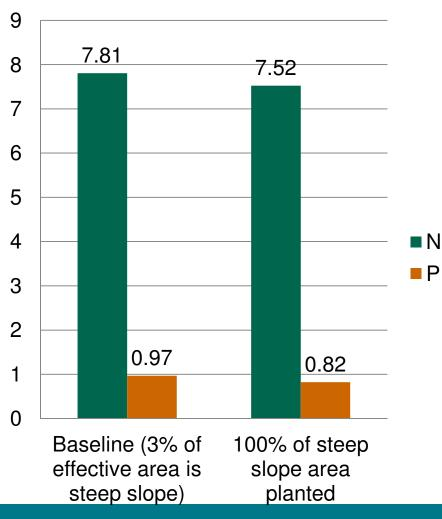
Case study II

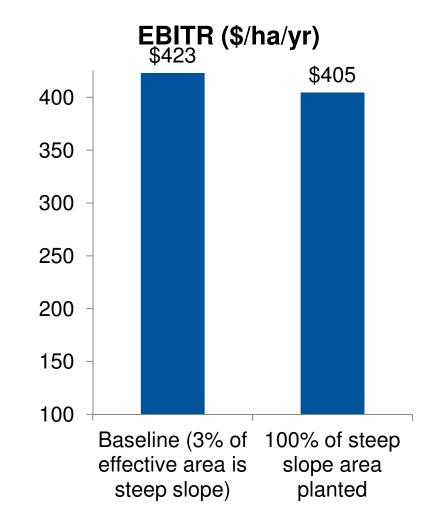
Description	Ave. N used (kg/ha/yr)	Mitigation option	Scenarios
Traditional hill country	0.5	Plant	Baseline:
		steep	3%
 Steep slope - 10% of area 		slope in	Scenarios
 Large farm size: Ave. 475ha 		trees	20%
High sheep ratio: 70%			40%
Low stocking rate: 8.5SU/ha			-60%
			80%
			- 100%

Waikato
REGIONAL COUNCIL
Te Kaunthers & Rohe o Waikato

Case study |

Nutrient loss (kg/ha/yr)





Healthy environment

Strong economy



Case study Illa

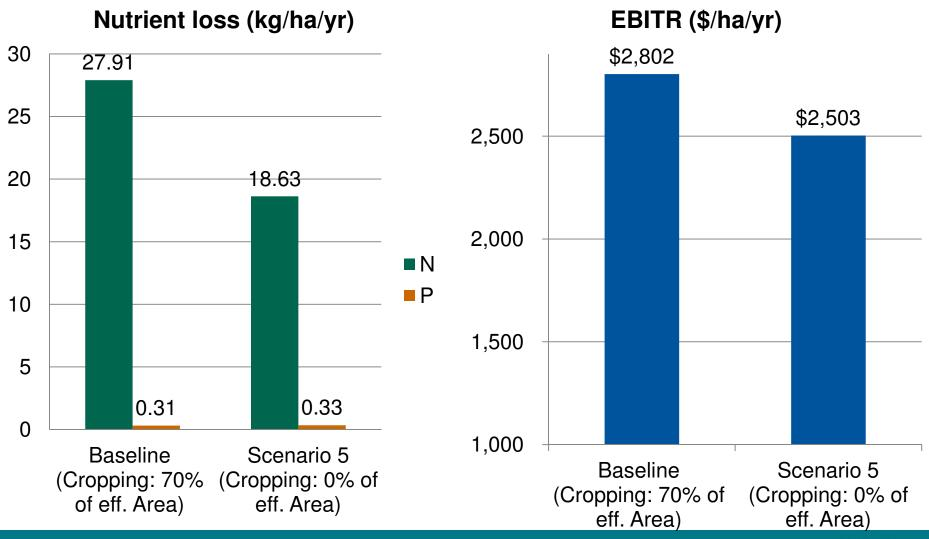
Description	Ave. N used (kg/ha/yr)	Mitigation option	Scenarios
Hill country, dairy support on	125	Reduce	Baseline:
maize silage cropping		are of	70% of
		maize	Area
Cropping: 70% of eff. Area		silage	Scenarios:
High cattle ratio: 100%		cropping	20%
 High female cattle ratio: 80% 			40%
Low stocking rate: 8.6SU/ha			-60%
 Beef breeding 			80%
			- 100%

Healthy environment

Strong economy



Case study <u>IIIa</u>



Healthy environment

Strong economy

