

#### Sources and pathways for nutrients and to water and means of intervening CSG 14<sup>th</sup> August 2014





GE HE RAUTAKI WHAKAPAIPAI Te Arawa River Iwi Trust

Waikato Regional Council

### Presentation format

- Sources, Pathways and Variability •
- Targeting interventions
- Whatawhata case



Maniapoto Māori Trust Board Raukawa Charitable Trust

## Water Quality

#### What is Water Quality?

A variable, often defined by communities, but good quality may be water that is safely drinkable, swimmable and fishable, supports cultural values and healthy ecosystems. The three main issues affecting water quality in rural settings are:

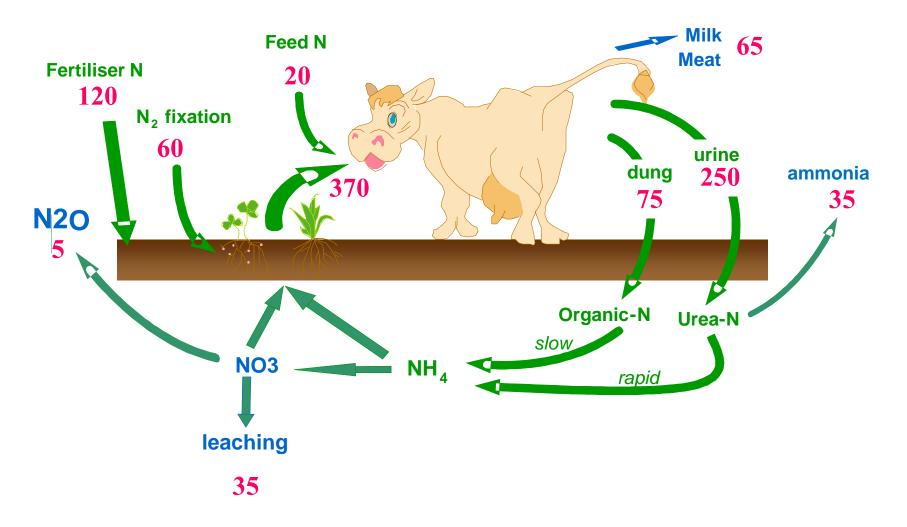
- Suspended sediments: that smother the beds of rivers and estuaries
- Nutrients (nitrogen, phosphorus): that encourage excess plant growth, algal blooms
- Faecal microbes: that affect human, and often animal, health. Healthy Rivers | Wai Ora

WHAKAPAIPAI Te Arawa River Iwi Trust

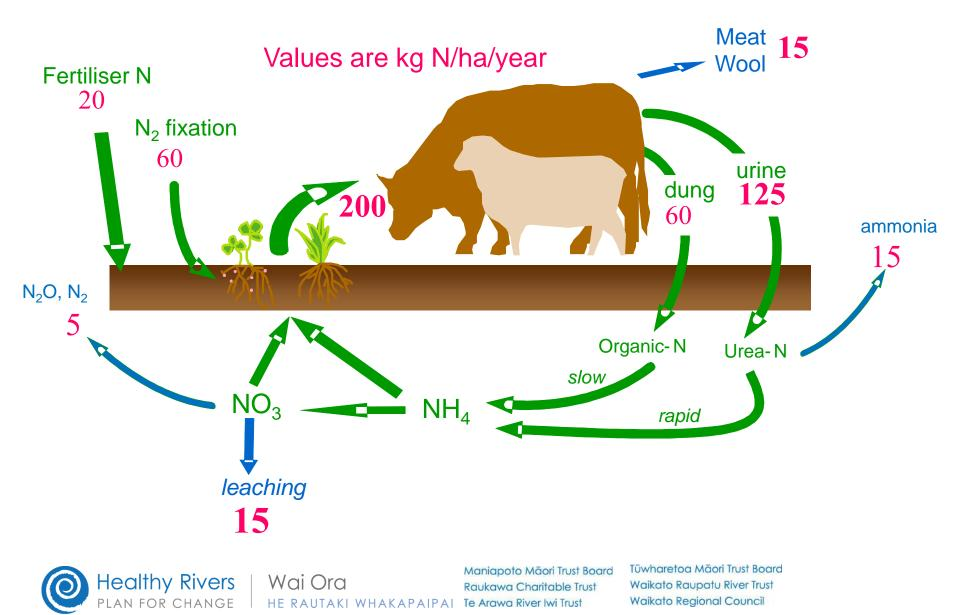
Waikato Regional Council

#### On Farm Nitrogen cycling and losses

Values are kg N/ha/year



#### Nitrogen cycling and losses







Maniapoto Māori Trust Board Raukawa Charitable Trust

### On Farm Sources of N

Nitrogen

(1) urine patches, (2)
fertiliser, (3) effluent
irrigation, (4) clover Nfixation, (5)
rain/atmosphere







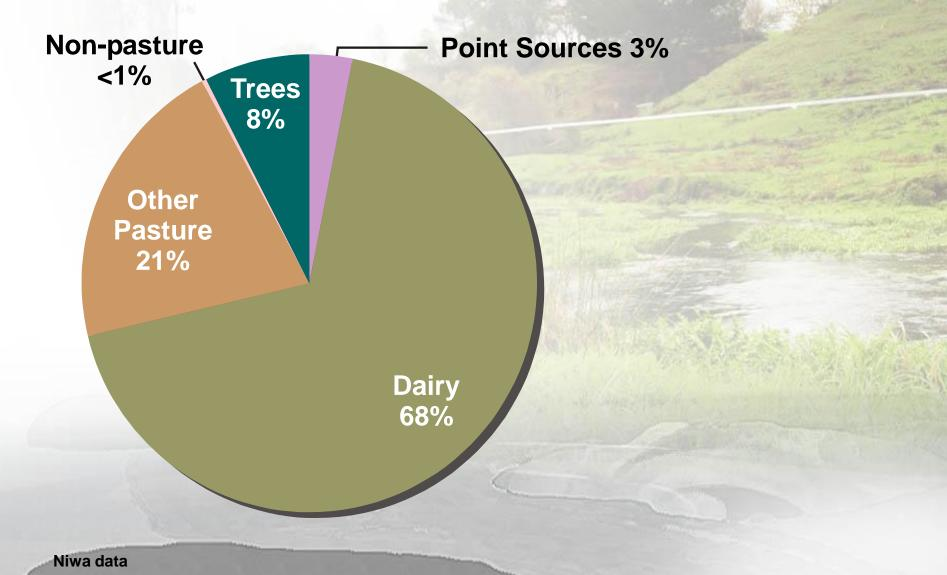




Wai Ora HE RAUTAKI WHAKAPAIPAI Te Arawa River Iwi Trust Tūwharetoa Māori Trust Board Waikato Raupatu River Trust Waikato Regional Council

3

#### Sources of nitrogen entering streams in the Waikato region



### Farm Sources of P

Phosphorus	<ul> <li>(1) fertiliser, (2) soil</li> <li>erosion, (3) animal</li> <li>excreta/effluent</li> <li>irrigation</li> </ul>
------------	---



2



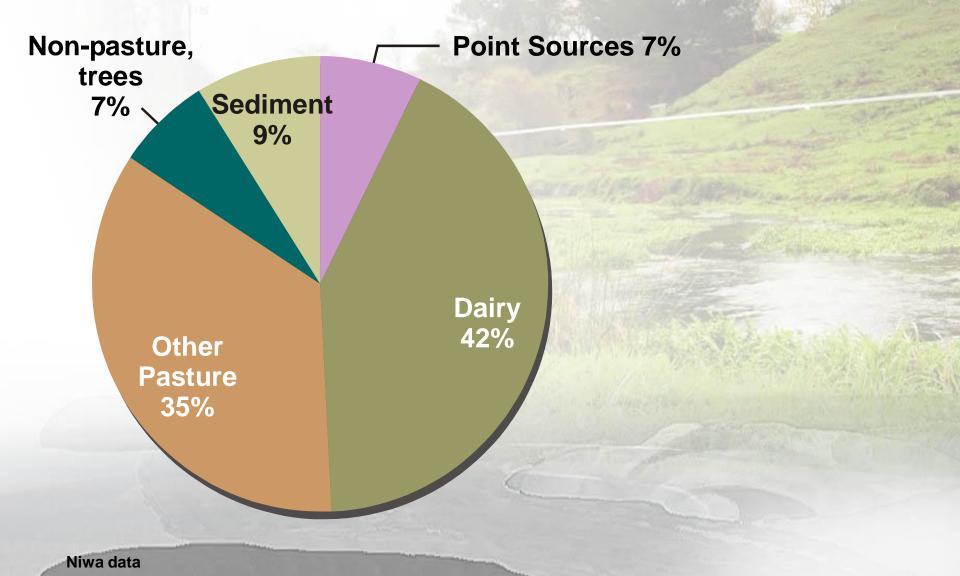
 Healthy Rivers
 Wai Ora
 Maniapoto Māori Trust Board

 PLAN FOR CHANGE
 HE RAUTAKI WHAKAPAIPAI
 Te Arawa River Iwi Trust

Tūwharetoa Māori Trust Board Waikato Raupatu River Trust Waikato Regional Council

3

# Sources of phosphorus entering streams in the Waikato region



Farm Sources of Sediment

(1) grazed pasture, (2) stream bank/bed erosion, (3) animal excreta, (4) animal tracks, (5) unpaved roading

Wai Ora



3



Healthy Rivers

PLAN FOR CHANGE

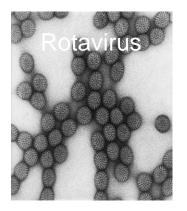


4

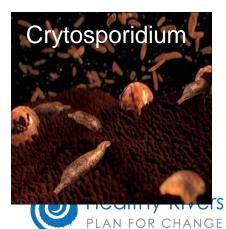
Maniapoto Māori Trust Board Raukawa Charitable Trust HE RAUTAKI WHAKAPAIPAI Te Arawa River Iwi Trust

5

Tūwharetoa Māori Trust Board Waikato Raupatu River Trust Waikato Regional Council



Campylobacter



### Faecal microbes what are they?

faecal microbes			
viruses	bacteria	protozoa	
Indicator: enteroviruses, phages	Indicator: E. coli	Indicator: Clostridium perfringens spores	
Pathogens: human enteroviruses and adenoviruses, noroviruses, rotaviruses, hepatitis A	Pathogens: E. coli, Campylobacter , Salmonella	Pathogens: Giardia, Cryptosporidium	

Wai Ora HE RAUTAKI WHAKAPAIPAI Te Arawa River Iwi Trust

Maniapoto Māori Trust Board Raukawa Charitable Trust

#### Sources of Faecal Microbes

(1) grazed pasture, (2) effluent

animals, (4) livestock in, or close

irrigation, (3) wild and feral

to, waterways, (5) laneways

connected to drains







Healthy Rivers


PLAN FOR CHANGE

3



Wai Ora Raukawa Charitable Trust HE RAUTAKI WHAKAPAIPAI Te Arawa River Iwi Trust

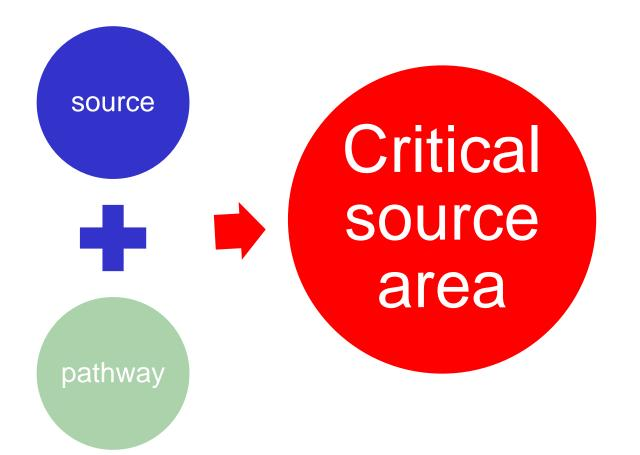
Tūwharetoa Māori Trust Board Waikato Raupatu River Trust Waikato Regional Council



5

### **CRITICAL SOURCE AREAS**

80% of losses come from 20% of area



Wai Ora

Healthy Rivers PLAN FOR CHANGE

Maniapoto Māori Trust Board Raukawa Charitable Trust HE RAUTAKI WHAKAPAIPAI Te Arawa River Iwi Trust

### **Illustrating CSA**









Wai Ora HE RAUTAKI WHAKAPAIPAI Te Arawa River Iwi Trust

Maniapoto Māori Trust Board Raukawa Charitable Trust

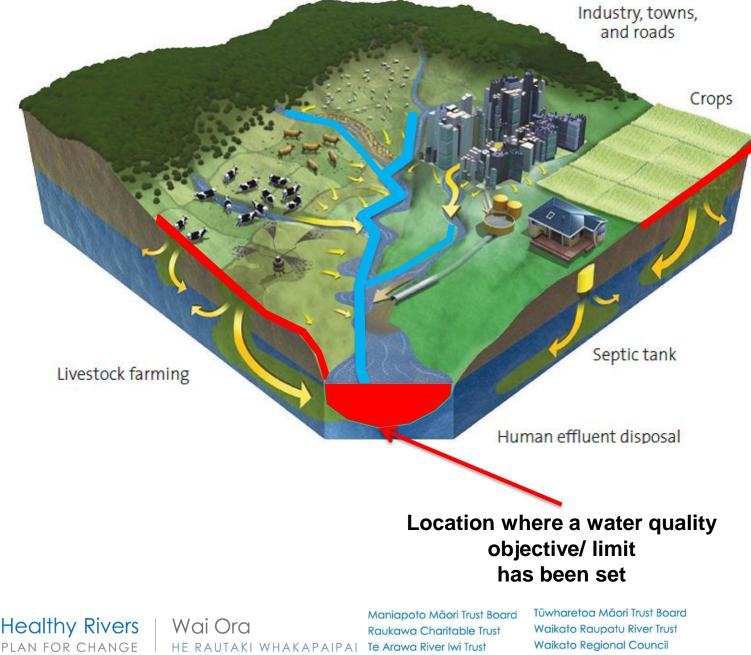
#### Pathways

The driving force behind contaminant transfer from land to waterbodies is water, because it provides the energy and the carrier for contaminant movement.



Maniapoto Māori Trust Board Raukawa Charitable Trust

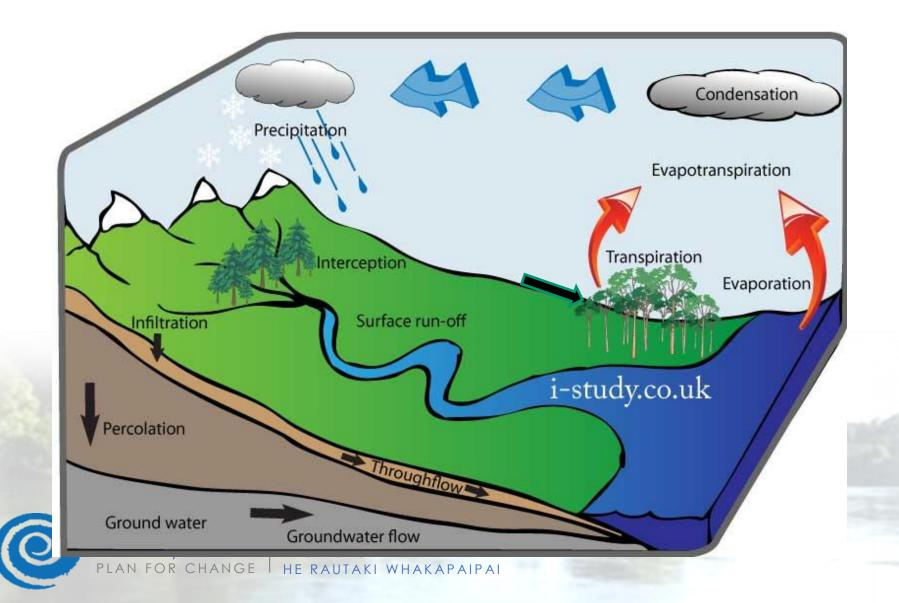
#### The Challenge....Managing contaminant movement to waterways



HE RAUTAKI WHAKAPAIPAI Te Arawa River Iwi Trust

Waikato Regional Council

#### **The Water Cycle**



### Attenuation

Attenuation is the permanent loss or temporary storage of nutrients, sediment or microbes during the transport process between where they are generated (i.e., in the paddock) and where they impact on water quality (i.e., a downstream water body, such as a lake).



Maniapoto Māori Trust Board Raukawa Charitable Trust APAIPAI **Te Arawa River Iwi Trus**t

### Attenuation

 Generic attenuation processes include flow attenuation, deposition, microbial transformations, vegetation assimilation and other physical and biogeochemical processes.



Wai OraManiapoto Māori Trust Board<br/>Raukawa Charitable TrustHE RAUTAKI WHAKAPAIPAITe Arawa River Iwi Trust

### Attenuation

- These processes can alter pollutant concentrations and loads by:
- (i) decreasing the mean concentration or load,
- (ii) decreasing variability of concentration or load,
- (iii) increasing the total



Maniapoto Māori Trust Board Raukawa Charitable Trust

## **Time Lags**

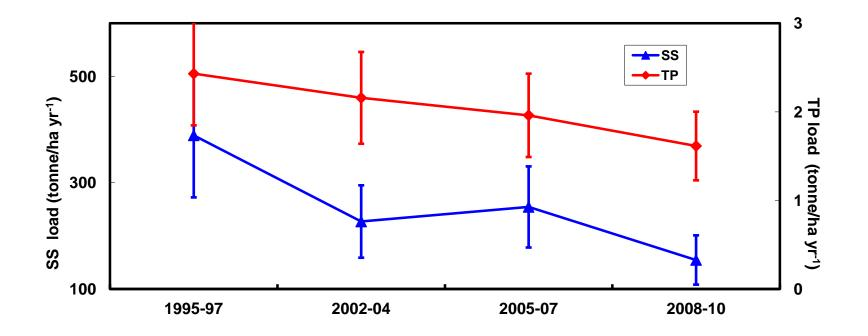
- Hydrological and biogeochemical processes that result in long residence times of nutrient and sediment pools in catchments, stream channels and lakes and reservoirs.
- Such time lags, sometimes referred to as legacies, reflect the fact that the land-cover conversion and nutrient and sediment pollution may have occurred for decades to centuries prior to what you see today.



Wai Ora

Maniapoto Māori Trust Board Raukawa Charitable Trust WHAKAPAIPAI Te Arawa River Iwi Trust

#### Variability in time (Dairy monitor catchments)



Lag in response of suspended sediments (SS) and total phosphorus (TP) to improved stock exclusion and reduced pond discharge in 1996

Healthy Rivers | Wai Ora PLAN FOR CHANGE

Maniapoto Māori Trust Board Raukawa Charitable Trust HE RAUTAKI WHAKAPAIPAI Te Arawa River Iwi Trust

### Variability through space and time **Consequences for what and where**



Maniapoto Māori Trust Board Raukawa Charitable Trust

# Variability and land use types

- Different land use types result in different contaminant losses adding further spatial variability
- The wide range of losses within a land use is due to:
- climate
- soil type

made

- topography
- management

Healthy Rivers

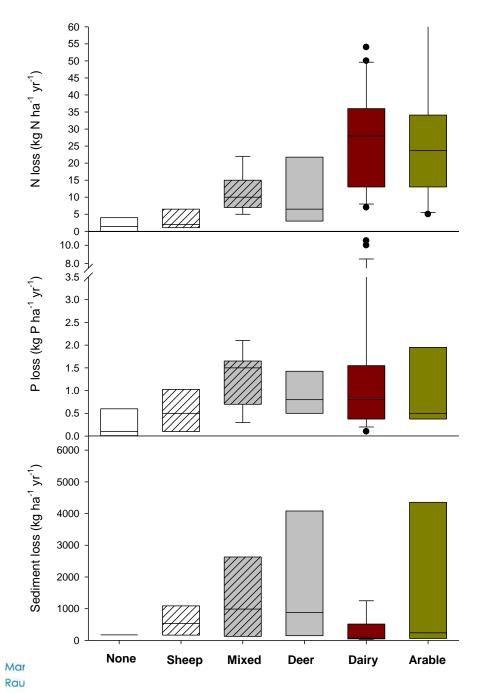
AN FOR CHANGE

Infers much gain can be

Wai Ora

HE RAUTAKI WHAKAPAIPAI

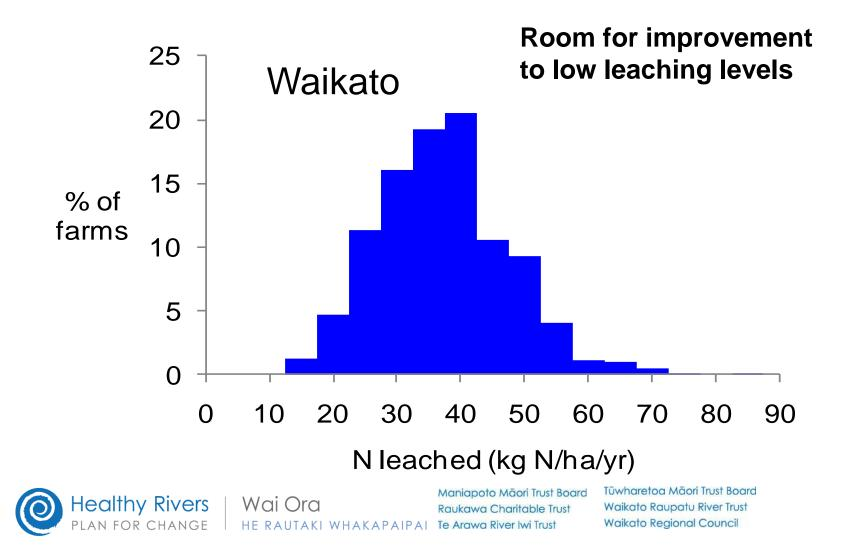
Te A



Land use

### Variability in performance

Farm nutrient efficiency and N losses to waterways



### Targeting interventions; what are they?

- An instrument (e.g. a sensor)
- A system (e.g. climate forecasting)
- A farm management practice (e.g. time of application of N fertiliser)
- A product
- A catchment intervention (e.g. Riparian margins)
- Infrastructure (e.g. Irrigation scheme)

Included also are enablers of technologies such as decision support tools e.g. Crop calculator

Healthy Rivers | Wai Ora HE RAUTAKI WHAKAPAIPAI Te Arawa River Iwi Trust

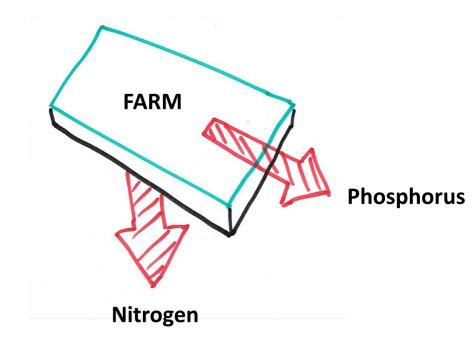
Maniapoto Māori Trust Board Raukawa Charitable Trust

### Farm Scale



Maniapoto Māori Trust Board Raukawa Charitable Trust

### **Good Management Practice**



But how much when you're farming well?



### Good Management Practice

Examples:

- Whole farm (map, plan, skills)
- Land (erosion control, ground cover)
- Plant (fertiliser use, irrigation, crop residues)
- Animal (effluent, grazing)
- Other (waste, agrichemicals)

Healthy Rivers Wai Ora Raukawa Charitable Tra PLAN FOR CHANGE HE RAUTAKI WHAKAPAIPAI Te Arawa River lwi Trust

Maniapoto Māori Trust Board Raukawa Charitable Trust

#### **Nitrogen Interventions: Cost-effectiveness**

	Low Impact (0-10%)	Medium Impact (10-30%)	High Impact (>30%)
High Cost		<ul> <li>Restricted grazing</li> <li>Enhanced waste water treatment systems</li> </ul>	Winter housing and manure management
Medium Cost	<ul> <li>Supplementary feeding, low N diet</li> <li>High sugar grass</li> <li>Improved irrigation, farming practice</li> <li>Greater root activity</li> <li>Lipids or ionophores</li> <li>High tannins</li> </ul>	<ul> <li>DCD North Island</li> <li>Duration control grazing</li> <li>Environmental forecasting</li> <li>BioChar</li> <li>Soil processes, new products &amp; formulations (commercial)</li> <li>Ryegrass N use efficiency</li> </ul>	<ul> <li>Constructed and managed wetlands, denitrification systems</li> <li>DCD South Island</li> <li>Match land to agricultural use</li> <li>Diuretic supplementation or N modifier</li> <li>Low N pasture</li> <li>Change Animal Type</li> </ul>
	Optimal fertiliser management  nical Leaders Group  thy Rivers   Wai ora FOR CHANGE   HE RAUTAKIN	<ul> <li>Effluent management</li> <li>Gain in nutrient efficiencies by nutrient management, farm systems approach, overseer,</li> <li>Precision agriculture - targeted mitigation high N areas</li> <li>Optimise timing of pasture</li> <li>WHAK grazing # feed to lower N in diet</li> </ul>	Groundwater assimilative capacity

# Improve Production Efficiency: e.g. N

Improved production efficiency of N can be achieved with higher genetic gain animals, better pastures and efficient use of artificial N, optimizing stocking rates and use of animal shelter e.g.:

Scenario	Profit (\$/ha)	Productio n (kg MS/ha	N loss (kg N/ha)
Baseline Canterbury dairy farm (modelled)	2000	1500	40
Current breeding worth & better N management	2150	1600	35
High breeding worth, low stocking rate & better N management	2450	1750	20
High breeding worth, high stocking rate & better N management	2500	2000	35



 Healthy Rivers
 Wai Ora
 Maniapoto Māori Trust Board

 PLAN FOR CHANGE
 HE RAUTAKI WHAKAPAIPAI
 Te Arawa River Iwi Trust

#### **Phosphorus Interventions: Cost-effectiveness**

	Low Impact (0-10%)	Medium Impact (10-30%)	High Impact (>30%)
High Cost	<ul> <li>Buffer strips</li> <li>Natural and constructed wetlands</li> </ul>	<ul> <li>Aluminium sulphate to pasture / cropland</li> </ul>	<ul> <li>Sorbents in and near streams</li> <li>Irrigation water use and recycling</li> </ul>
Medium Cost	<ul> <li>Effluent pond storage / low rate application</li> </ul>	Tile drain	<ul><li>Restricted grazing</li><li>Stream fencing</li></ul>
Low Cost		Fertiliser management - Optimize soil P, low water soluble P fertiliser	



Technical Leaders Group

Healthy Rivers | Wai ora PLAN FOR CHANGE | HE RAUTAKI WHAKAPAIPAI

#### Precision Farming Technology Options and Timeline

Tools developed that provide **real-time monitoring** to match the supply of water & nutrients with crop demand to maximise productivity:


#### 2013

- Crop calculators
- Water & irrigation management tools
- Variable rate irrigation

#### 2016

- New crop calculators developed (e.g. onions, kiwifruit)
- Advanced climate and weather forecasting
- Advanced irrigation scheduling

Healthy Rivers Wai Ora Maniapoto Māori Trust Board PLAN FOR CHANGE HE RAUTAKI WHAKAPAIPAI Te Arawa River Iwi Trust



## Next generation dairy farms P 21 II

- Waikato:
- Higher genetic merit cows, lower stocking rate, lower replacement rate, off-paddock periods in autumn/winter, reduced N fertiliser inputs and improved dietary balance





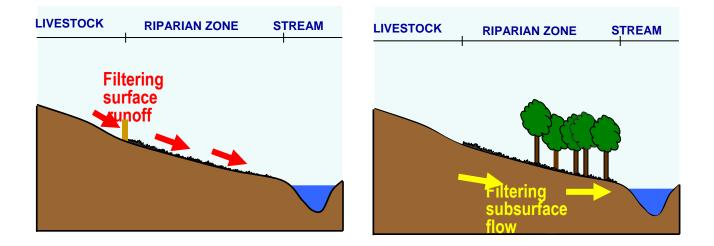
Wai Ora HE RAUTAKI WHAKAPAIPAI Te Arawa River Iwi Trust

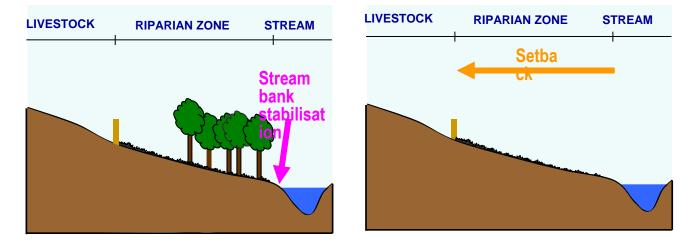
### **Catchment Scale**

Healthy Rivers | Wai Ora Raukawa Charitable Tru PLAN FOR CHANGE | HE RAUTAKI WHAKAPAIPAI Te Arawa River lwi Trust

Maniapoto Māori Trust Board Raukawa Charitable Trust

#### **Buffers & contaminants**





Healthy Rivers | Wai Ora

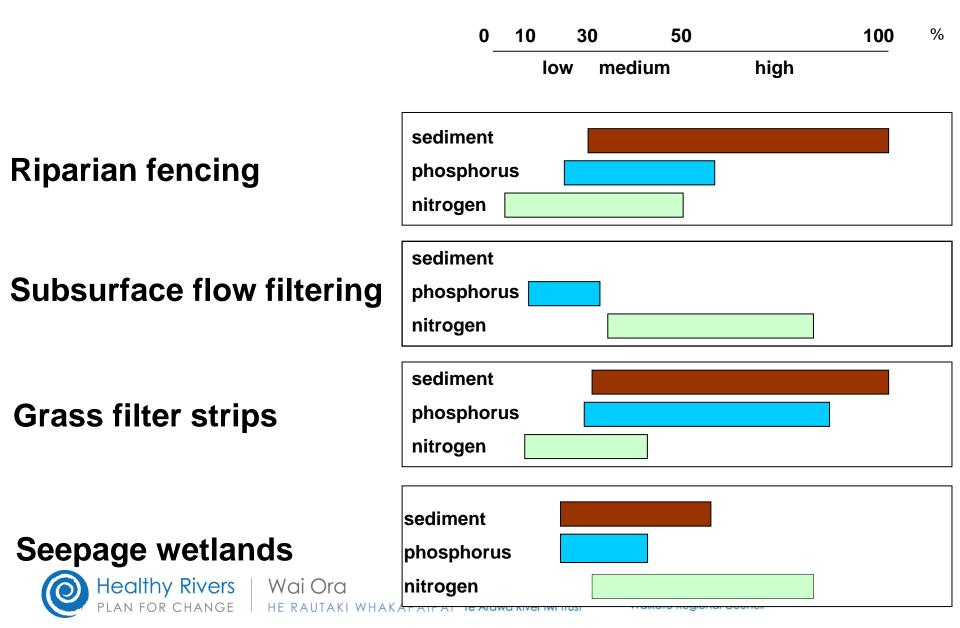
 Wailord
 Maniapoto Mãori Trust Board

 Raukawa Charitable Trust

 HE RAUTAKI WHAKAPAIPAI

 Te Arawa River Iwi Trust

#### **Performance comparison**



#### Waiokura WQ trends 2001/08

Parameter	Trend	Reasons
Sediment	40%	Riparian management
Faecal bacteria	40%	Riparian management Fewer Pond discharges
Nitrate N	14%	More cows/Increased N fertiliser use
Total P	30%	Riparian management Fewer pond discharges Less P fertiliser used

#### More milk from catchment AND environmental expectations being met



Maniapoto Māori Trust Board Raukawa Charitable Trust

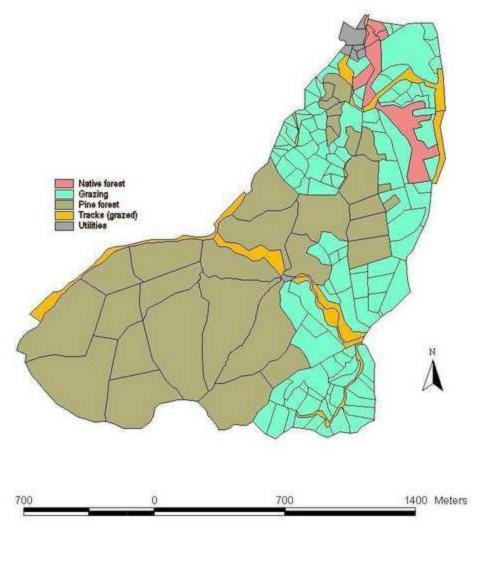
#### **Catchment Interventions: Cost-effectiveness**

Low Impact (0-10%)	Medium Impact (10-30%)	High Impact (>30%)
High Cost	<ul> <li>Constructed wetland and managed natural wetlands</li> <li>Improved waste water treatment technologies</li> </ul>	
Medium Cost		<ul> <li>Catchment-wide riparian management</li> <li>Storm-flow mitigation</li> </ul>
Low Cost Technical Leaders Group Healthy Rivers   Wai ora PLAN FOR CHANGE   HE RAUTAKI	• Riparian management guidelines	<ul> <li>Environmental forecasting, detailed time and space</li> <li>Critical source area mapping and targeted controls</li> </ul>

#### Ambulance at the bottom of the cliff- Catchment Restoration interventions

Intervention		
Sediment capping	Lake Okaro (30 ha) modified zeolite application c. \$75,000 p.a. over 3 years	
Phosphorus inactivation	Lake Rotorua alum dosing \$1M p.a.	
Dredging	Expensive although costs will vary considerably depending on circumstances	
Oxygenation/destratificati on	Destratification trial in lake Rotoehu (790 ha): \$524,000	
Hypolimnetic withdrawal	Limited application so far in NZ but proven to be "low cost" in Europe and USA.	
Weed harvesting	Hornwort harvesting in Lake Rotoehu (790 ha): \$52,800 p.a. ⇒\$22/kg N and \$165/kg P	
	Ohau Channel wall in Lake Rotoiti (124 ha): \$10 million	

#### Whatawhata Case



rust Board ver Trust ouncil

