













Introduction to planning requirements

For developing Waikato Regional Plan Change 1 – Waikato and Waipa River Catchments

Presentation to Collaborative Stakeholder Group Workshop #4, 2 July 2014

Purpose

- Introduction to policy design process
- Brief overview of requirements:
 - NPS: Freshwater Management
 - River legislation
 - Required and optional items for a RMA plan

Policy design process

1. Understanding the issues from all sides

Values, focus statement

2. Develop limits and targets

- Possible future scenarios
- Objectives, limits (and targets)

Policy design process

3. Develop the options and policy mix

- Change behaviour of people
- Could be voluntary or compulsory change

4. Finalising the policy toolkit

Writing the plan change and s32 document

NPS: Freshwater Management

Objectives

intended environmental outcomes


Limits

maximum use of resource

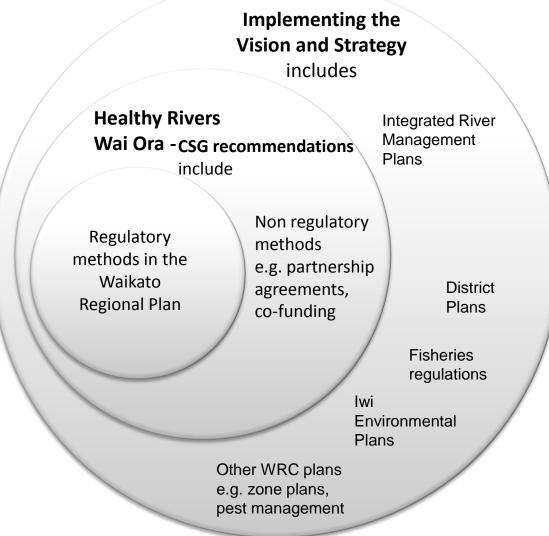
Targets

 when over-allocated, the time in the future the limit is met

Identify community values



River Legislation





Required items for a RMA plan

- Objectives
 - Outcome states
- Policies
 - Action to achieve objectives



- Rules (if any) to implement the policies
 - Who will do what and by when
- S32 document




Optional items in a RMA plan

- Issues
- Methods
- Explanations
- Reasons
- Environmental results expected

Summary

- Choose package of policy instruments to achieve short and long term outcomes
- Operate under co-management
- National and legislative context
- RMA plan requirements and optional items
- Follow a policy design process





Wai Ora HE RAUTAKI WHAKAPAIPAI Te Arawa River Iwi Trust

Maniapoto Māori Trust Board Raukawa Charitable Trust

IUWnaretoa Maon Irust Board Waikato Raupatu River Trust Waikato Regional Council