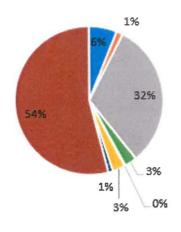
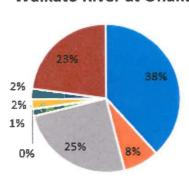
Appendix MC6 Cox Reproduced Figures 2 & 8

Figure 1A: Agribase (2012) & Updated Export Coefficients, Baseline Model Mass Balance Summaries, TN: Relative Proportions

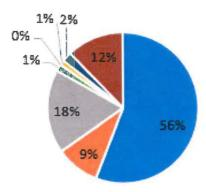
Waikato River at Ohaaki:



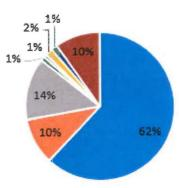
Waikato River at Ohakuri:



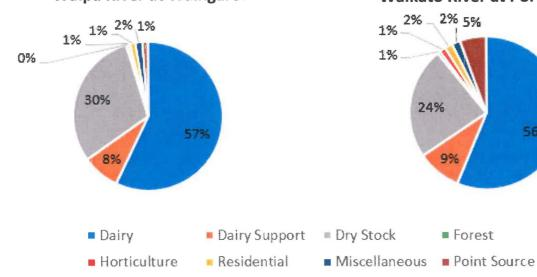
Waikato River at Waipapa:



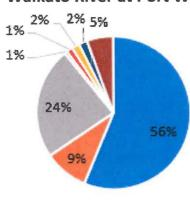
Waikato River at Horotiu:



Waipa River at Waingaro:



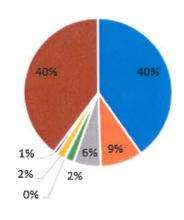
Waikato River at Port Waikato:



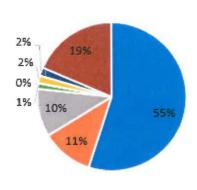
■ Forest

Figure 2B: Agribase (2018) & Updated Export Coefficients, Baseline Model Mass Balance Summaries, TN: Relative Proportions

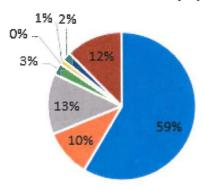
Waikato River at Ohaaki:



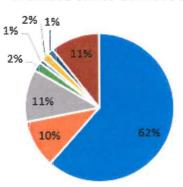
Waikato River at Ohakuri:



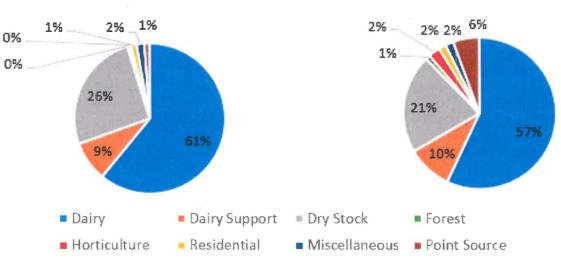
Waikato River at Waipapa:



Waikato River at Horotiu:



Waipa River at Waingaro:



Waikato River at Port Waikato: